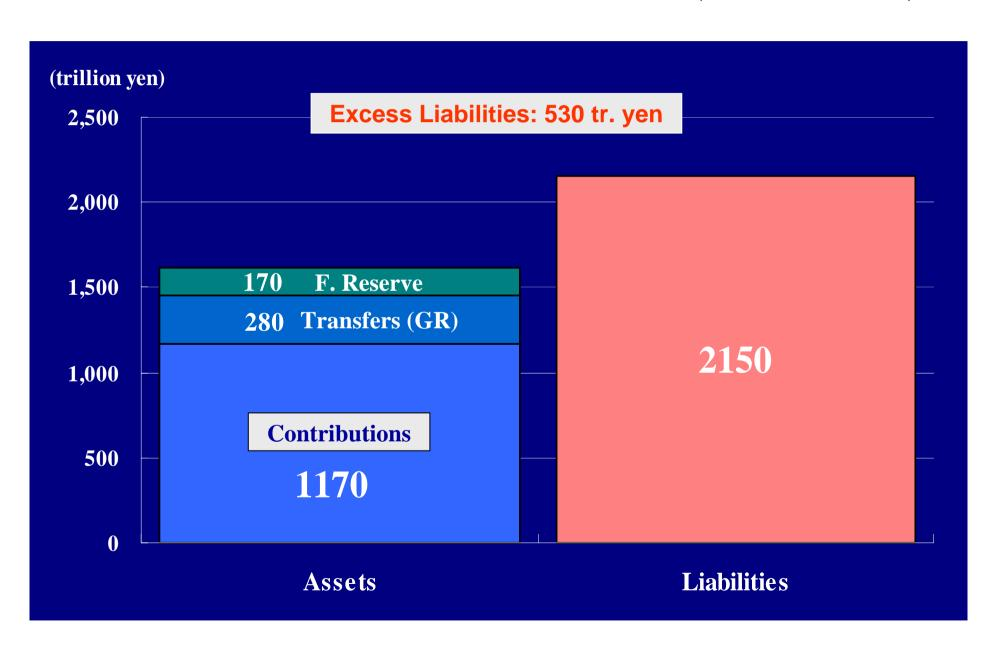
## Figure 1 Balance Sheet of the KNH

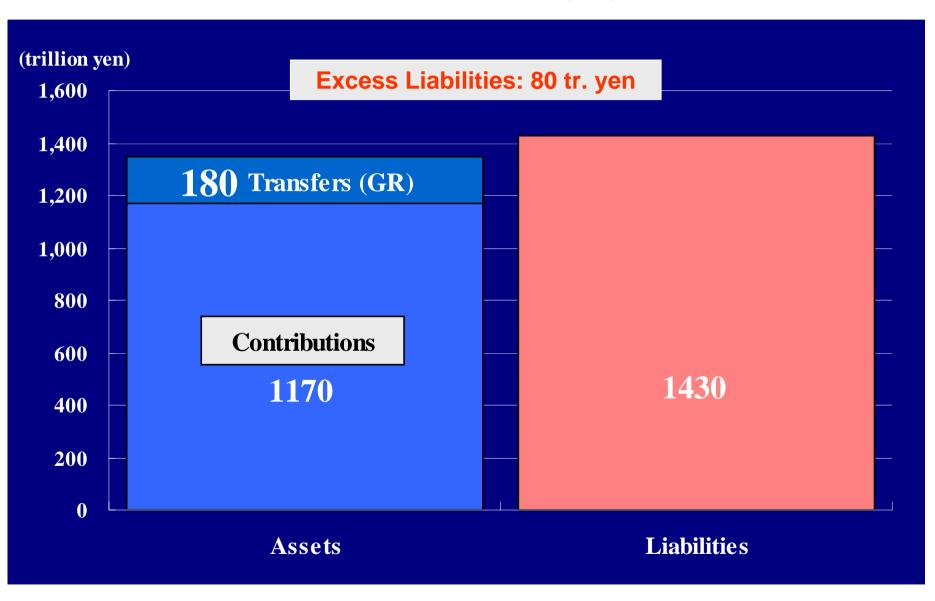
(as at the 31st MAR 2000)



## Figure 2 Balance Sheet of the KNH (Part 1)

(as at the 31st MAR 2000)

Pension Liabilities Accrued from FUTURE Contributions



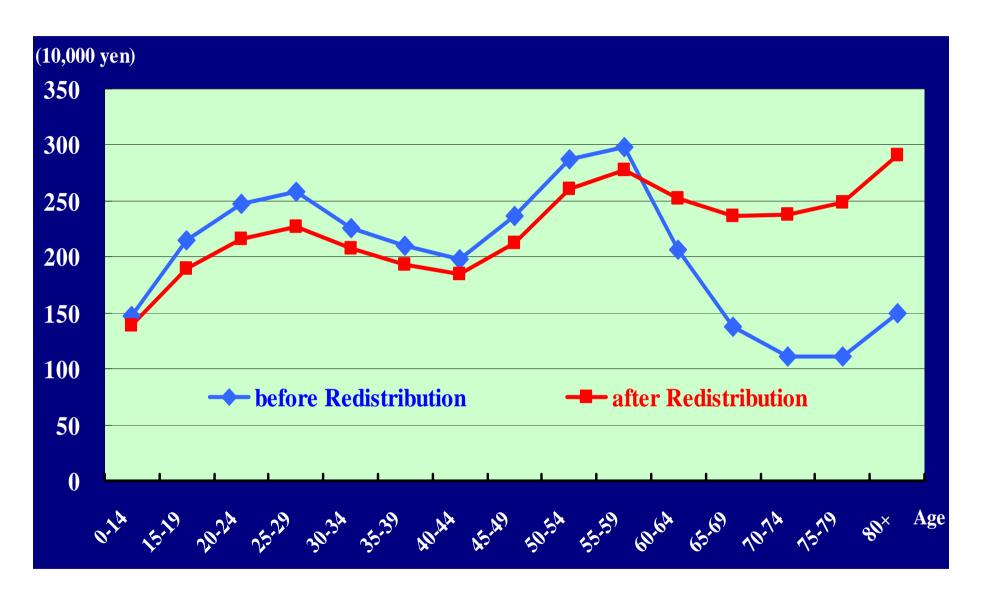
## Figure 3 Balance Sheet of the KNH (Part 2)

(as at the 31st MAR 2000)

Pension Liabilities Accrued from PAST Contributions



Figure 4 Per-capita Income by Age in Japan



Source: Ministry of Health and Welfare, Japan, Income Redistribution Survey, 1996

Figure 5 Drop-out from SS Pensions (Non-employees)

**Delinquency in Paying Pension Contributions** 

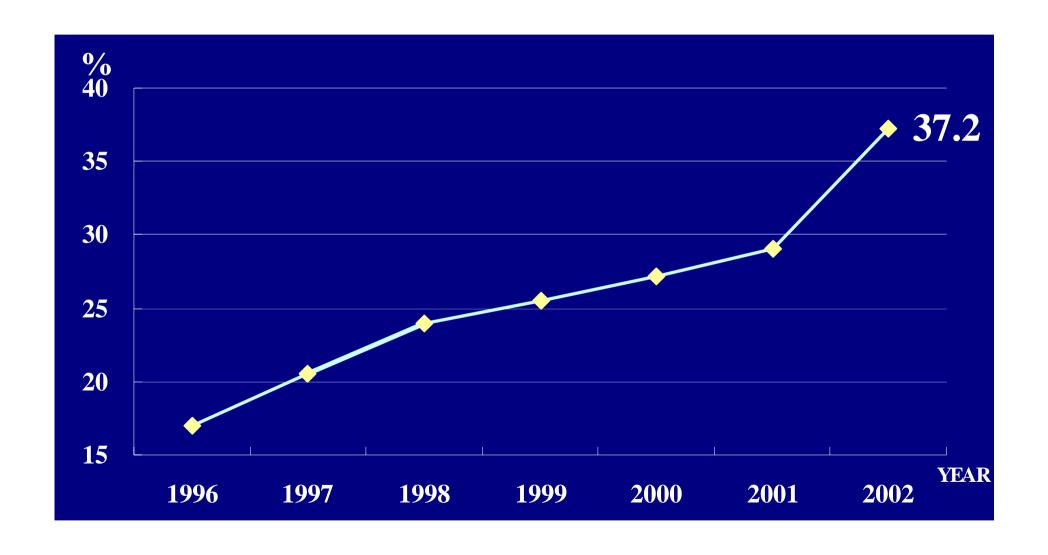


Figure 6 Changes in Balance Sheet of KNH after the 2004 Reform Bill

(as at 31<sup>st</sup> MAR 2000) (Tr Yen) 2,000 Excess A: 480 Tr. Yen (Tr Yen) 2,000 Transfers Excess L: 390 Tr. Yen 270 1,500 1,500 **Pension** Contri-1,000 Lia-1,000 **butions** bilities Pension 1500 500 **500** Lia-Transfers (GR) 1290 bilities **120** 680 F. R. 170 0 0 Liabilities **Assets** Assets Liabilities (PAST) (FUTURE)